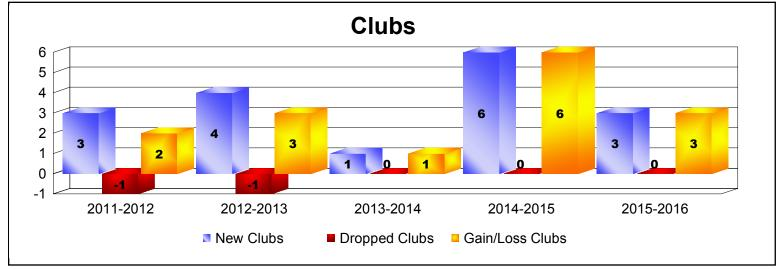
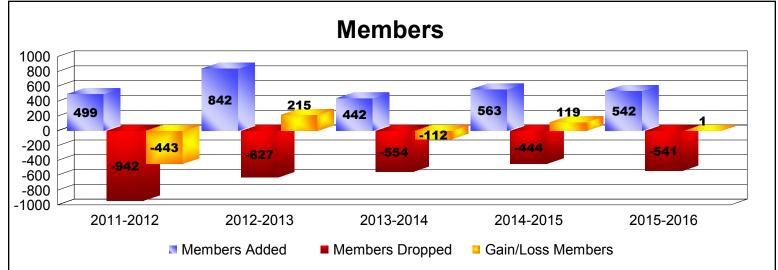
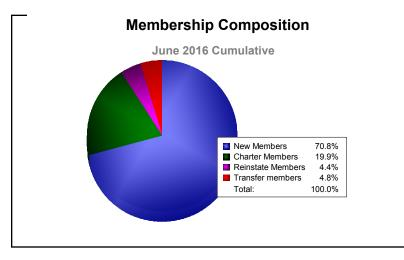
District 320 D

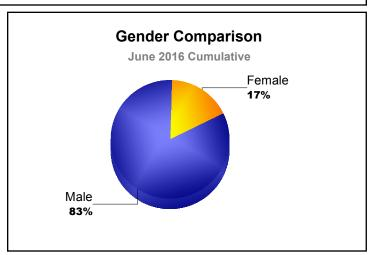
As of June 2016 Cumulative

Year	New Clubs	Dropped Clubs	Gain/ Loss Clubs	New Members	Charter Members	Reinstate Members	Transfer Members	Total Member Added	Total Members Dropped	Gain/ Loss Members
2011-2012	3	-1	2	295	99	99	6	499	-942	-443
2012-2013	4	-1	3	439	94	63	246	842	-627	215
2013-2014	1	0	1	295	88	58	1	442	-554	-112
2014-2015	6	0	6	353	152	55	3	563	-444	119
2015-2016	3	0	3	384	108	24	26	542	-541	1
Average	3	0	3	353	108	60	56	578	-622	-44









MBR0065 Page 1 of 1 9/15/2016 10:45:32AM